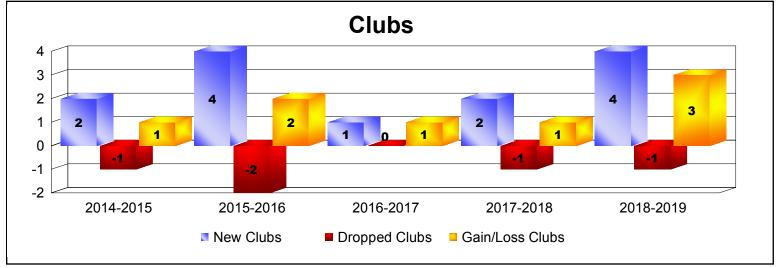
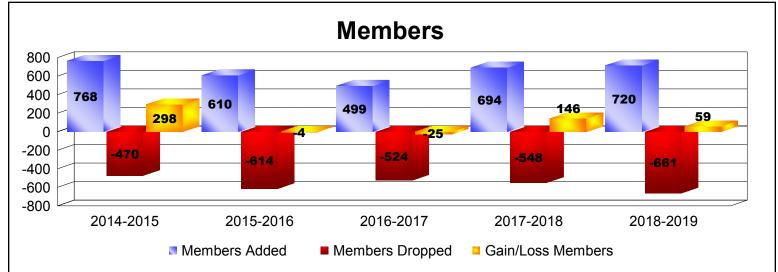
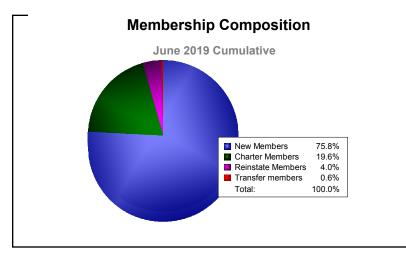
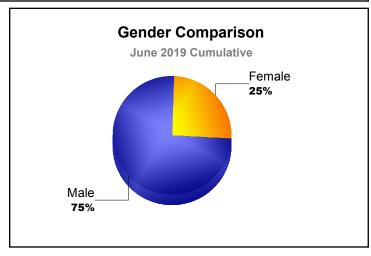
District 355 B1 As of June 2019 Cumulative

Year	New Clubs	Dropped Clubs	Gain/ Loss Clubs	New Members	Charter Members	Reinstate Members	Transfer Members	Total Member Added	Total Members Dropped	Gain/ Loss Members
2014-2015	2	-1	1	690	65	8	5	768	-470	298
2015-2016	4	-2	2	478	115	13	4	610	-614	-4
2016-2017	1	0	1	453	30	13	3	499	-524	-25
2017-2018	2	-1	1	599	58	32	5	694	-548	146
2018-2019	4	-1	3	546	141	29	4	720	-661	59
Average	3	-1	2	553	82	19	4	658	-563	95









MBR0065 Page 1 of 1 10/3/2019 3:09:16PM